
FOR LEASE

2ND GENERATION COFFEE/CAFÉ SPACE

SUITABLE FOR FOOD & BEVERAGE OPERATOR SEEKING TURNKEY PRIME SPACE!

NORTH WILLIAMS HUB BUILDING



ADDRESS

3808 N Williams Ave | Portland, OR 97227

AVAILABLE SPACE

• SUITE 125 – 1,366 SF Includes 300 SF of dedicated covered and heated outdoor patio space.

RENTAL RATE

\$29.00/PSF/YR plus NNN

TRAFFIC COUNTS

N Williams Ave | 14,129 ADT ('22)

BIKE COUNTS


N Williams Ave | 4,300 Average Daily Riders

HIGHLIGHTS

- This close-in, central North Portland location is situated in the heart of thriving North Williams neighborhood.
- Iconic, character-rich, vintage warehouse building featuring high wooden bow truss ceilings.
- Great co-tenancy with established building tenants: eem, Kayo's Ramen Bar, EaT Oyster Bar, Superpower Studios, Alchemy, SpielWerk Toys, Mamma Khouris and Circle Round.
- All existing FF&E available under separate agreement.
- Signage opportunities at the N Williams and N Failing entries.
- Available Now!

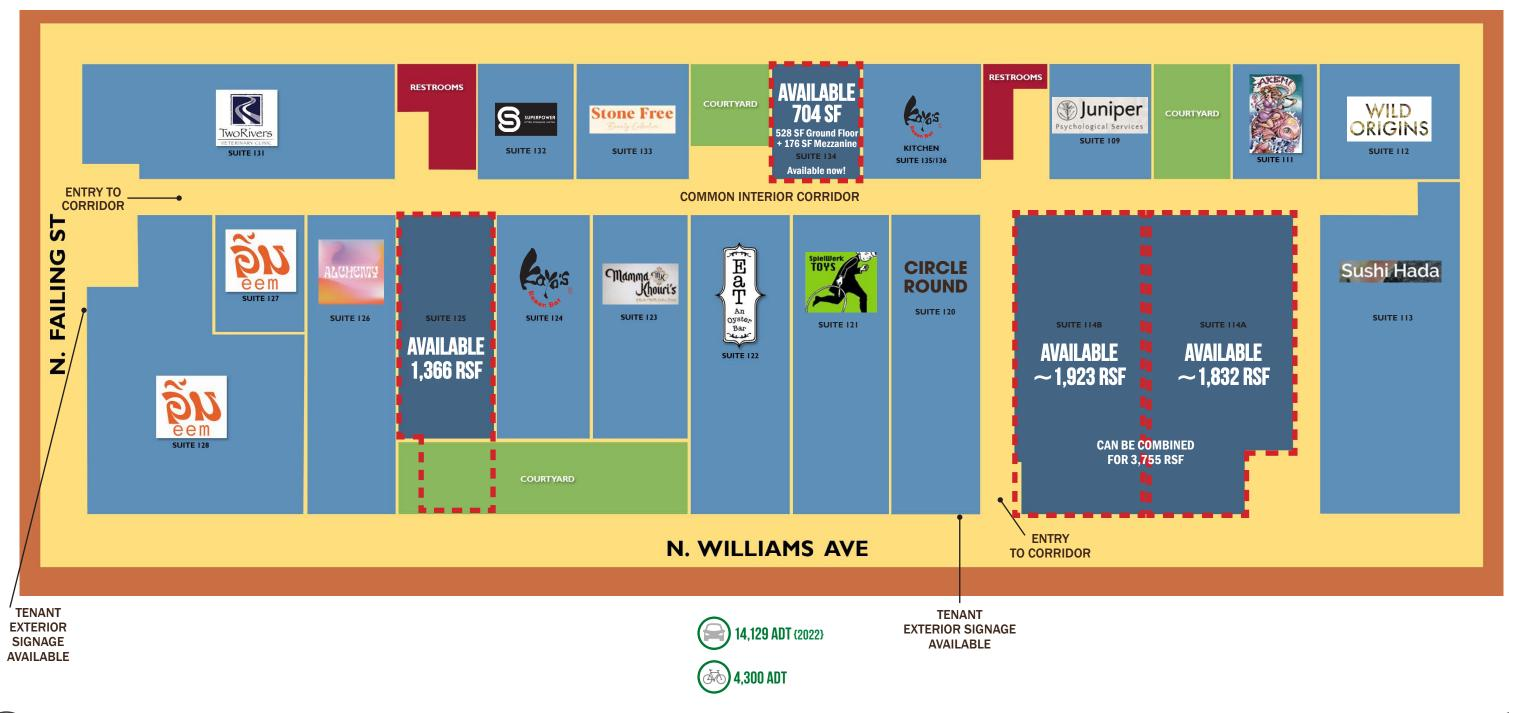








PORTLAND, OR





HUB BUILDING 3808 N WILLIAMS AVE

SIDEWALK IMAGES

PORTLAND, OR





HUB BUILDING 3808 N WILLIAMS AVE

SUITE 125 | INTERIOR IMAGES

PORTLAND, OR

















HUB BUILDING 3808 N WILLIAMS ST

DEMOGRAPHIC SUMMARY

PORTLAND, OR

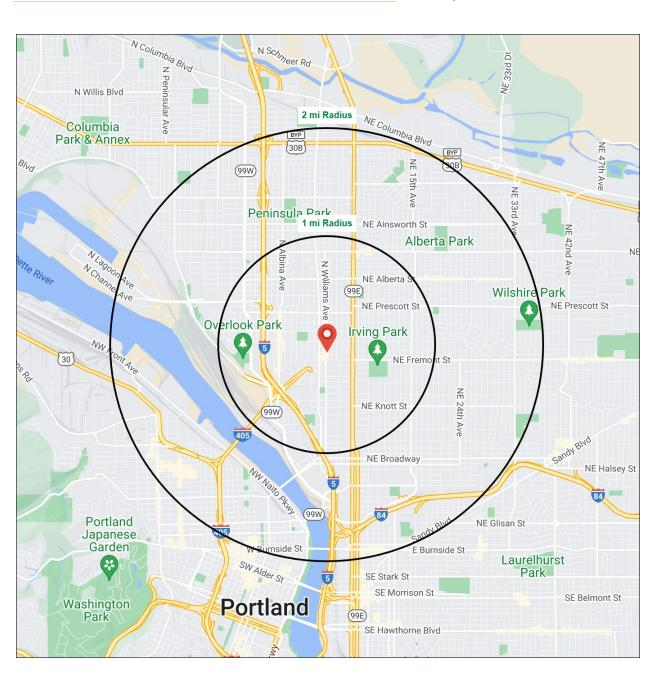
Source: Regis – SitesUSA (2023)	1 MILE	2 MILE
Estimated Population 2023	31,231	111,154
Projected Population 2028	33,456	117,841
Average HH Income	\$150,431	\$143,263
Median Home Value	\$593,459	\$602,179
Daytime Demographics 16+	25,672	118,893
Some College or Higher	84.7%	86.3%

\$150,431

Average Household Income 1 MILE RADIUS

34.9

Median Age 1 MILE RADIUS



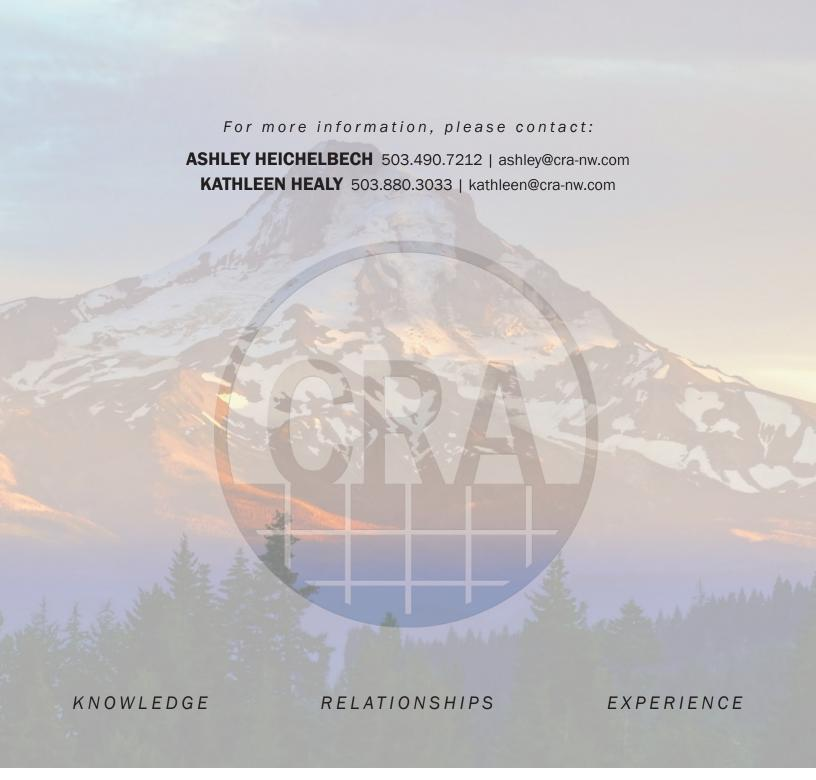
Summary Profile

2010-2020 Census, 2023 Estimates with 2028 Projections Calculated using Weighted Block Centroid from Block Groups



Lat/Lon: 45.5502/-122.6664

3808 N Williams Ave	1 mi	2 mi
Portland, OR 97227	radius	radius
Population		
2023 Estimated Population	31,231	111,154
2028 Projected Population	33,456	117,841
2020 Census Population	30,973	110,455
2010 Census Population	23,112	86,412
Projected Annual Growth 2023 to 2028	1.4%	1.2%
Historical Annual Growth 2010 to 2023	2.7%	2.2%
2023 Median Age	34.9	37.3
Households		
2023 Estimated Households	13,655	54,373
2028 Projected Households	14,795	58,086
2020 Census Households	13,389	53,379
2010 Census Households	10,015	40,160
Projected Annual Growth 2023 to 2028	1.7%	1.4%
Historical Annual Growth 2010 to 2023	2.8%	2.7%
Race and Ethnicity		
2023 Estimated White	67.9%	72.6%
2023 Estimated Black or African American	13.9%	9.0%
2023 Estimated Asian or Pacific Islander	4.4%	5.5%
2023 Estimated American Indian or Native Alaskan	0.9%	0.8%
2023 Estimated Other Races	12.9%	12.0%
2023 Estimated Hispanic	11.3%	11.2%
Income		
2023 Estimated Average Household Income	\$150,431	\$143,263
2023 Estimated Median Household Income	\$100,950	\$103,476
2023 Estimated Per Capita Income	\$66,110	\$70,519
Education (Age 25+)		
2023 Estimated Elementary (Grade Level 0 to 8)	0.8%	1.1%
2023 Estimated Some High School (Grade Level 9 to 11)	2.0%	2.0%
2023 Estimated High School Graduate	12.5%	10.6%
2023 Estimated Some College	14.0%	15.6%
2023 Estimated Associates Degree Only	5.0%	5.2%
2023 Estimated Bachelors Degree Only	38.6%	39.2%
2023 Estimated Graduate Degree	27.1%	26.2%
Business		
2023 Estimated Total Businesses	2,327	9,793
2023 Estimated Total Employees	19,268	92,104
2023 Estimated Employee Population per Business	8.3	9.4
2023 Estimated Residential Population per Business	13.4	11.4





Licensed brokers in Oregon & Washington

